

Landeshauptstadt München **Direktorium**

Statistisches Amt

München zählt

Munich Facts and Figures 2022



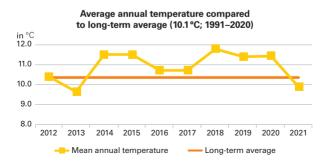
History 1158 Munich was founded by Henry the Lion (June 14th) 1214 First mention of Munich as a city (civitas) in an official deed 1255 Munich becomes the royal seat of the House of Wittelsbach 1494 The Church of Our Lady. Munich's most famous landmark. is consecrated 1589 The opening of Munich's Hofbräuhaus 1789 The English Garden is opened to the public 1806 Munich becomes the capital city of the Kingdom of Bayaria 1810 The first Oktoberfest (October 17th) held on the occasion of the marriage of Crown Prince Ludwig to Therese, Princess of Saxony 1818 Bavarian Constitution comes into force 1825 - King Ludwig I - Munich becomes an internationally renowned city of 1848 culture 1839 The first railway travels between Munich and Augsburg (Sep. 1st) 1848 -King Max II - Creation of the "Maximilian style" in architecture 1864 1864 - King Ludwig II - Zenith of music and art handcraft 1886 1901 Population of Munich reaches 500.000 1918 Kurt Eisner proclaims the "Bavarian Democratic and Socialist Republic" (Nov 7th) 1923 The Hitler Putsch fails (Nov 11th) 1933 National Socialists seize power (March 9th) 1939 Attempt to assassinate Hitler in Bürgerbräu fails 1945 The Americans march into Munich, marking the end of World War II for the city (April 30th) 1957 The population of Munich reaches one million (Dec. 15th) 1972 XXth Summer Olympic Games in Munich (August 26th-Sept. 11th) 1974 World Football Championship International Horticultural Show is opened (April 28th). 1983 1992 The new Munich Airport is opened (May 17th) 1998 The new Exhibition and Trade Fair Centre is opened in Riem (Feb. 12th) 2002 Pinakothek der Moderne is opened (Sept. 19th). 2005 The Allianz Arena is opened (May 30th) 2006 Opening game of the FIFA World Cup TM (June 9th) 2008 Summer celebrations to mark the city's 850th anniversary 2010 200th anniversary of the Octoberfest with the "Historische Wiesn" 2015 The population of Munich reaches 1.5 million (May 8th) 2017 Groundbreaking ceremony for the 2nd main line of the interurban railway (April 5th) 2020 Because of the corona pandemic, Oktoberfest was canceled for the first time after 1949 Opening of a 240 m long sidewalk and bicycle bridge at Arnulfpark 2020

- 2021 The Volkstheater in Schlachthofviertel is reopened (October 15th) 2021 Munich's subway is 50 years old - opening on October 19th, 1971
- 2022 Munich's interurban is 50 years old - opening on April 28th, 1972

Urban area

Geographical position of city centre (northern cathedral tower): N 48° 8′ 23″ latitude, E 11° 34′ 28″ longitude		
Munich local time	–13 min. 42 sec. co Central Euro	ompared to
Average altitude Length of city boundary	519 m abov	
Greatest length of urban area (N-S d Greatest width of urban area (E-W d		20.7 km 26.9 km
Total urban area (December 31 th , 20 including)20)	310.7 km²
Buildings and open spaces	45 %	138.8 km²
Recreational areas	15 %	48.0 km²
Roads and transport areas	17 %	
Agricultural areas	15 %	
Wooded areas	4 %	13.7 km²

Weather (in 20)21)	
Average air temper	ature in °C	9.7
Hours of sunshine		1 992
Precipitation in mm		1 069
Number of days wi	th precipitation	192
Summer days	(maximum 25°C or higher)	49
Hot days	(maximum 30°C or higher)	9
Subfreezing days	(minimum below 0°C)	83
Sub-zero days	(maximum below 0°C)	12



Munich's twin cities

Edinburgh since 1954	Sapporo since 1972 Harare since 1996
Verona since 1960	Cincinnati since 1989 Be'er Sheva
Bordeaux since 1964	Kiew since 1989 since 2021

City representatives (Year 2020 to 2026)

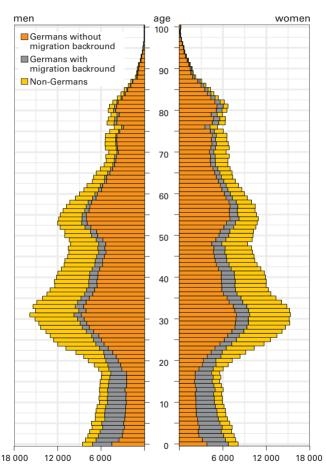
Lord Mayor: Dieter Reiter, SPD Deputy Mayor: Katrin Habenschaden, GRÜNE Deputy Mayor: Verena Dietl, SPD

City Council (May 1th, 2020)

CSU	20 seats	ÖDP	3 seats
GRÜNE	23 seats	DIE LINKE	3 seats
FREIE WÄHLER	2 seats	Rosa Liste, BP,	
AfD	3 seats	München-Liste,	each
SPD	18 seats	Die PARTEI,	party one
FDP	3 seats	VOLT	seat

Population (December 31th, 2021 resp. in 2021)

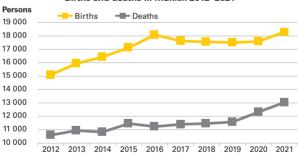
Inhabitants (registered with main res Women Men Germans Non-Germans comprising persons from	sidence in Munich) 50.6 % 49.4 % 71.2 % 28.8 %	1 562 128 789 857 772 271 1 111 737 450 391
European citizenship from EU-countries from the rest of Europe African nationality American nationality Asian nationality Australian/Oceanian nationality	21.2 % 13.5 % 7.7 % 1.4 % 1.2 % 4.9 % 0.1 %	331 132 211 007 120 125 22 593 18 124 76 552 1 070
Age distribution 0 - 9 years of age 10 - 19 years of age 20 - 29 years of age 30 - 39 years of age 40 - 49 years of age 50 - 59 years of age 60 - 69 years of age 70 - 79 years of age 80 - 89 years of age 90 years and above	9.3 % 7.8 % 15.0 % 17.9 % 13.9 % 13.8 % 9.3 % 7.3 % 4.9 % 0.8 %	144 976 122 520 234 454 279 401 216 684 215 514 144 879 114 509 76 387 12 804



Age structure Munich population as of December 31th, 2021

Private households combined Single person households Couples without (underage) children Couples with (underage) children Single parents with (underage) children other multi-person households	53.8 % 23.9 % 14.6 % 3.3 % 4.6 %	833 926 448 248 198 901 121 443 27 110 38 224
Births including non-German Deaths including non-German Number of births in excess of deaths	16.0 % 14.5 %	18 330 2 926 13 051 1 898 + 5 279
Persons moving to Munich including non-German Persons moving away from Munich including non-German Migration balance (migration loss)	59.6 % 47.9 %	104 163 62 075 109 667 52 542 - 5 504
Marriages		9 994
Most popular name for girls		Emilia

Most	popular	name	for	girls
Most	popular	name	for	boys



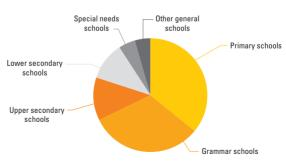
Births and deaths in Munich 2012-2021

Maximilian

Health services (December 31th, 2021)	
Hospitals (per end of 2020)	52
Hospital beds (annual average)	10 867
Medical hospital staff	6 336
Non-medical hospital staff	27 459

Doctors with independent surgeries (not incl. private surgeries) Number of residents per doctor Dentists with independent surgeries (not incl. private surgeries) Number of residents per dentist Pharmacies Number of residents per pharmacy	4 011 389 1752 892 335 4 663
Social services (March 1 st , 2020)	
Children's day-care facilities including municipal institutions free non-profit, incl. child-parent initiatives Children catered for incl. age 0 - 2 3 - 7 (not incl. school children) 5 - 13 (school children) incl. those in municipal institutions in free non-profit institutions Staff incl. municipal free non-profit	1 469 462 748 82 038 16 490 46 236 19 312 34 376 35 125 18 734 6 636 8 509

Education (School year 2020/21 and Winter Semester 2020/21)



Distribution of pupils attending general schools 2020/2021

Total numer of pupils: 130 727

Total number of general schools	346
Pupils	130 727
Number of female pupils	64 795
Number of non-German pupils	24 143 159
Primary schools Number of pupils	46 965
Lower secondary schools	40 905
Number of pupils	13 958
Primary and lower secondary education schools for	13 350
pupils with special needs	29
Number of pupils	5 716
Upper secondary schools	37
City-run	20
Number of pupils	16 197
Grammar schools	57
City-run	14
Number of pupils	41 751
Other general schools	15
Number of pupils	6 140
Total number of vocational schools	227
Number of pupils	61 128
City-run	79
Number of pupils	45 878
Incl. vocational schools	37
Number of pupils	38 219
Specialised vocational schools	101
Number of pupils	7 239
Specialised technical schools	38 2 284
Number of pupils Upper technical and vocational schools	2 2 6 4
Number of pupils	7 839
Universities	21
Number of students	138 704
Female students percentage	48.8
Non-German students percentage	22.0
Ludwig-Maximilians-Universität	51 512
Female students percentage	60.8
Non-German students percentage	17.8
Technical University	44 281
Female students percentage	36.3
Non-German students percentage	34.0
State university of applied sciences	18 544
Female students percentage	39.5
Non-German students percentage	14.1

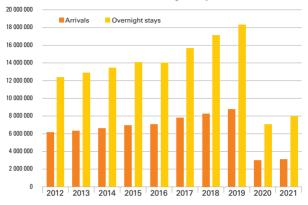
Culture (December 31th, 2021 resp. in 2021)

Theatres	
Visitors to selected theatres Nationaltheater Residenztheater Theater am Gärtnerplatz Prinzregententheater (Großes Haus) Münchner Kammerspiele Münchner Volkstheater Schauburg – Theater für junges Publikum	129 165 29 731 45 258 38 027 26 890 26 260 9 513
Public Orchestras Visitors to selected concerts	
Munich Philharmonic Orchestra Public radio concerts Bavarian State Orchestra	46 518 17 368 10 571
Cinemas Visitors	78 1 208 675
Museums	
Visitors to selected museums Alte Pinakothek Pinakothek der Moderne Museum Brandhorst Bayerisches Nationalmuseum Münchner Stadtmuseum Städtische Galerie im Lenbachhaus Deutsches Museum (Museumsinsel) Museum Mensch und Natur	96 264 124 525 41 496 29 511 40 885 104 247 316 303 54 846
Public libraries	
Media available at selected libraries Bayerische Staatsbibliothek (state library) Universitätsbibliothek der LMU (University) Münchner Stadtbibliothek (municipal library) Bibliothek des Deutschen Museums	36 789 000 6 032 001 2 142 780 1 027 867
Recreation and sports (December 31th,	'21 resp. in 2021)

Olympic Park Munich, incl. leased companies Area in sq. m Area of "tent" roof in sq. m	850 000 75 000
Visitors to individual events	192 211
Visitors to permanent facilities	700 976

Capacity of the Allianz Arena (football stadium – seats) Number of games in the 2021/22 season Visitors to games Number of guided tours of the stadium Visitors to guided tours of the stadium	789 5	000 28 784 765 581
Sports clubs Active members Female members		676 517 988
Sports facilities / sports grounds District public sports grounds Municipal sports facilities (open-air facilities) Club sports facilities Sports and multipurpose halls (gyms, including school sports halls Stadiums Ice rinks- and funsports centres Golf courses Racetracks Indoor swimming pools Outdoor swimming pools School swimming pools)	37 24 13 176 391 3 4 2 9 8 35
Hellabrunn Zoo (area 0.40 km²) Visitors	661	221
Botanical Gardens (ca. 17 000 plant species, area 0.20 km²) Visitors	159	586

Tourism (December 31 th , 2021 resp. in 2021)	
Hotels, guest houses and pensions	430
Number of beds available	87 499
Total number of guests	3 097 212
From Germany	2 237 180
From abroad	860 032
From the Austria	96 030
United States	86 780
Switzerland	78 519
Italy	66 997
Netherlands	53 292
Overnights stays	7 947 780
Guests from abroad	2 392 064
Average stay in nights	2.6



Arrivals and overnight stays

Economy (Dec. 31th, 2021, annual average, resp. in 2021)

Industrial production companies	
Main construction trade (with 20 + employees)	82
Number of employees	5 526
Hours worked in 1 000	6 6 0 6
Finishing trade for building (with 20 + employees)	122
Number of employees	6 010
Hours worked in 1 000	6 997
Processing/manufacturing industry (with 50 + employees)	119
Number of employees	94 110
Hours worked in 1 000	139 606
Crafts and trade enterprises	19 740
Number of employees (incl. owners)	71 200

Total turnover by companies in Munich 2020 in billion euros

(excl. VAT) according to VAT statistics		367.5
Manufacturing industry	50.8 %	186.6
Trade, maintenance, car repair	25.1 %	92.4
Hotel and restaurant industry, transport	1.9 %	7.0
Other services	22.1 %	81.3

Munich exhibition and trade fair site	
Trade fairs organised by Messe München GmbH	22
Trade fairs organised by others	82
Exhibitors (excluding guest events)	7 010
Visits (including guest events)	733 794

Labour market (in 2021)

Employed persons with compulsory social security 908 457 with Munich job location (June 30th, 2021) 908 457 Women 477.7% 433 733 Men 52.3% 474 724 Foreigners 23.2% 210 610

Employees in Munich subject to social insurance contributions at the place of work by sectors

23.8 %	Freelance academic, technical and other business services	216 431
20.5 %	Public administration, defence, social insurance, education and teaching, health and social	185 910
16.7 %	Trade, transportation and hotel/ restaurant industry	151 940
11.0 %	Processing sector (without Constructing sector)	99 833
10.9 %	Information and communication	99 398
6.4 %	Financial services and insurance	58 311
5.0 %	Art, entertainment and leisure, other services, private households, extraterritorial organisations	45 817
2.6 %	Constructing sector	24 <mark>046</mark>
1.6 %	Other producing sector	14 5 <mark>01</mark>
1.3 %	Land and housing	11 7 <mark>19</mark>
0.1 %	Agriculture, forestry, fisheries	542
Total no. persons in employment with compulsory social security as of June 30 $^{\rm th}$, 2020: 908 457		

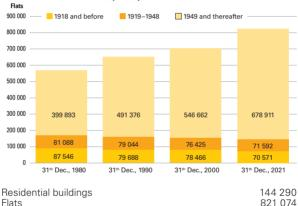
Unemployed persons place of residence Munich (Dec.21)		35 685
Women	46.8 %	16 707
Men	53.2 %	18 978
til 24 years of age	5.5 %	1 950
55 years of age and above	22.6 %	8 077
Non-German	46.4 %	16 554
Unemployment rate		4.0 %

Building, construction and housing

(December 31th, 2021 resp. in 2021)

Building permits	
Buildings	1 516
Flats	8 655
Buildings completed	
Buildings	1 329
Flats	7 140

Existing flats according to the age of the buildings 1980, 1990, 2000 and 2021



Transport (December 31 th , 2021 resp. in 2021)	
S-Bahn (inter-urban railway operating since May 28 [®] , 1972) Number of lines Network in km	8 434
U-Bahn (underground operating since Oct. 19 ^m , 1971) Number of lines Network in km	8 95
Trams Number of lines Network in km	13 81

Buses Number of lines Network in km	81 536
Registered vehicles (in use on the road)	866 542
Cars	736 348
Lorries	44 800
Motorcycles	68 380
Private cars per 1 000 inhabitants	344
Registration of new vehicles	180 553
Cars	158 520
Private cars	15 023
Company vehicles	143 497
Issued driving licenses	15 705
Issued driving licenses only for cars	11 219
Traffic accidents	38 015
Deaths	9
Injuries	5 551
Munich airports Starts and landings Passengers	153 097 12 496 432

Published by Statistisches Amt der Landeshauptstadt München, Schwanthalerstr. 68, 80336 München, Telephone (089) 233 82 700, Telefax (089) 233 82 757 Internet: www.muenchen.de/statamt E-Mail: stat.amt@muenchen.de Responsible: Uta Thien-Seitz Editorial team: Andreas Rappert

Available from:

Statistical Office Munich (see above) City information centre in the City Hall

Produced by: Weber Offset GmbH Ehrenbreitsteiner Str. 42, 80993 München

