

Landeshauptstadt München **Direktorium** 

Statistisches Amt

# Munich Facts and Figures 2018





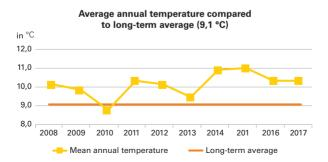
# History

1158	Munich was founded by Henry the Lion (June 14th)
1214	
	First mention of Munich as a city (civitas) in an official deed
1255	Munich becomes the royal seat of the House of Wittelsbach
1494	The Church of Our Lady, Munich's most famous landmark, is
	consecrated
1589	The opening of Munich's Hofbräuhaus
1789	The English Garden is opened to the public
1806	Munich becomes the capital city of the Kingdom of Bavaria
1810	The first Oktoberfest (October 17 <sup>th</sup> ) held on the occasion of
	the marriage of Crown Prince Ludwig to Therese,
	Princess of Saxony
1818	Bavarian Constitution comes into force
1825 -	King Ludwig I – Munich becomes an internationally
1848	
	renowned city of culture
1839	The first railway travels between Munich and Augsburg (Sep. 1 <sup>st</sup> )
1848 –	King Max II – Creation of the "Maximilian style" in
1864	architecture
1864 –	King Ludwig II – Zenith of music and art handcraft
1886	
1901	Population of Munich reaches 500,000
1918	Kurt Eisner proclaims the "Bavarian Democratic and
1010	Socialist Republic" (Nov.7 <sup>th</sup> )
1923	The Hitler Putsch fails (Nov. 11 <sup>th</sup> )
	National Socialists seize power (March 9 <sup>th</sup> ).
1933	
1939	Attempt to assassinate Hitler in Bürgerbräu fails
1945	The Americans march into Munich, marking the end of World
	War II for the city (April 30 <sup>th</sup> )
1957	The population of Munich reaches one million (Dec. 15 <sup>th</sup> )
1972	XX <sup>th</sup> Summer Olympic Games in Munich
	(August 26th – Sept. 11th)
1974	World Football Championship
1983	International Horticultural Show is opened (April 28 <sup>th</sup> ).
1983	
	The new Munich Airport is opened (May 17 <sup>th</sup> )
1998	The new Exhibition and Trade Fair Centre is opened in Riem (Feb. 12 <sup>th</sup> )
2002	Pinakothek der Moderne is opened (Sept. 19th).
2005	The Allianz Arena is opened (May 30th)
2005	Opening game of the FIFA World Cup TM (June 9th)
2006	The Synagogue and Jewish Community Centre on
	Jakobsplatz are completed
2008	Summer celebrations to mark the city's 850 <sup>th</sup> anniversary
2010	200 <sup>th</sup> anniversary of the Octoberfest with the "Historische Wiesn"
2015	The Munich Documentation Centre for the history of
	National Socialism is opened (May 1 <sup>st</sup> )
2015	The population of Munich reaches 1.5 million (May 8 <sup>th</sup> )
2013	Groundbreaking ceremony for the 2 <sup>nd</sup> main line of the inter-urban
2017	railway (April 5 <sup>th</sup> )
2010	
2018	The Technical University is celebrating its 150 <sup>th</sup> anniversary

## **Urban area**

Geographical position of city centre N 48° 8' 23"	e (northern cathedral tower): latitude, E 11° 34' 28" longitude
Munich local time	-13 min. 42 sec. compared to Central European time
Average altitude Length of city boundary	519 m above sea level 118.7 km
Greatest length of urban area (N-S Greatest width of urban area (E-W	
Total urban area (January 1 <sup>st</sup> , 2018) including	310.7 km²
Buildings and open spaces (4	
Recreational areas (16 %)	49.0 km <sup>2</sup>
Roads and transport areas (17	
Agricultural areas (15 %)	46.3 km <sup>2</sup>
Wooded areas (4 %)	13.6 km²

Weather (in 2017)	
Average air temperature in °C	10.4
Hours of sunshine	1 797
Precipitation in mm	932
Number of days with precipitation	179
Summer days (maximum 25 °C or higher)	65
Hot days (maximum 30 °C or higher)	21
Subfreezing days (minimum below 0 °C)	71
Sub-zero days (maximum below 0 °C)	18



## **Munich's twin cities**

Edinburgh since 1954Sapporo since 1972Harare since 1996Verona since 1960Cincinnati since 1989Kiew since 1989

## **City representatives**

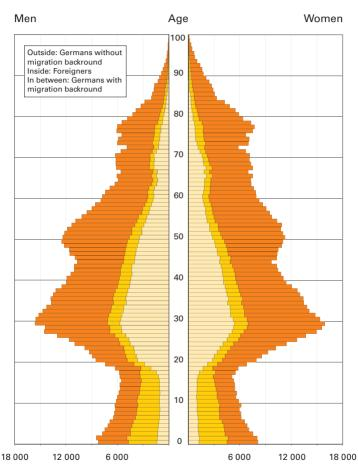
Deputation (in 201

Lord Mayor: Dieter Reiter, SPD Deputy Mayor: Josef Schmid, CSU Deputy Mayor: Christine Strobl, SPD

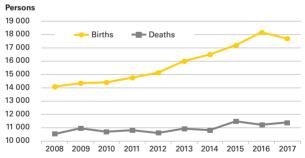
City Council (2014 - 2020;	May 31th, 20	18)	
ČSU	24 seats	LKR	2 seats
SPD	24 seats	ÖDP	2 seats
Bündnis 90/Die Grünen	13 seats	BIA, Freie	
Bayernpartei	5 seats	Wähler, HUT,	each
FDP	4 seats	Rosa Liste	party one
Die Linke	2 seats		seat

<b>Population</b> (in 2017 resp. per end of year)	
Inhabitants (registered with main residence in Munich) Women (50.5 %) Men (49.3 %) Germans (72.4 %) Foreigners (27.6 %) comprising persons from	1 526 056 773 462 752 594 1 104 224 421 832
Europe (21.0 %) from EU countries (14.0 %) from the rest of Europe (7.0 %) of which from Turkey Africa (1.3 %) America (1.0 %) Asia (4.3 %) Australia, New Zealand, Oceania (0.1 %)	320 101 213 784 106 317 37 998 19 160 15 390 65 230 1 036
Age distribution Under 6 years of age (5.8 %) From 6 to under 14 years of age (6.3 %) From 14 to under 18 years of age (2.9 %) From 18 to under 28 years of age (13.2 %) From 28 to under 45 years of age (29.0 %) From 45 to under 55 years of age (14.7 %) From 55 to under 65 years of age (10.7 %) 65 and above (17.4 %)	90 080 95 932 44 006 201 675 442 049 224 623 162 558 265 133

## Age structure of Munich population as of 31.12.2017



Private households combined	818 120
Families with children	142 290
German families	76 400
German/foreign families	46 796
Foreign families	19 094
Single-parent families	27 013
Births	17 629
Deaths	11 374
Number of births in excess of deaths	+ 6 255
Marriages	10 920
Persons moving to Munich	113 311
Foreigners	69 542
Persons moving away from Munich	137 439
Foreigners	82 657
Migration balance (+ / –)	- 24 128
Foreigners	- 13 115
Most popular name for girls	Emilia
Most popular name for boys	Maximilian

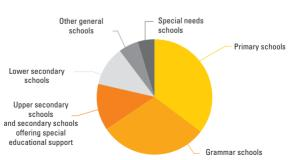


#### Births and deaths in Munich 2008 - 2017

Health services (per end of 2016)	
Hospitals	49
Hospital beds (annual average)	11 238
Medical hospital staff	5 860
Non-medical hospital staff	24 912

Doctors with independent surgeries (not incl. private surgeries) Number of residents per doctor Dentists with independent surgeries (not incl. private surgeries) Number of residents per dentist Pharmacies (as per end of 2016) Number of residents per pharmacy	3 876 398 1 690 913 369 4 136
Social services	
Children's day-care facilities (March 1 <sup>st</sup> , 2017) including municipal institutions free non-profit, incl. child-parent initiatives Children catered for incl. age 0 – 3 3 – 8 (not incl. school children) 5 – 14 (school children) incl. those in municipal institutions in free non-profit institutions Staff incl. municipal free non-profit	1 457 529 724 75 697 15 821 42 488 17 388 33 131 32 810 16 456 5 999 7 631

## Education (School year 2016/17 and Winter Semester 2016/17)



# Distribution of pupils attending general schools 2016/2017

Total numer of pupils: 127 814

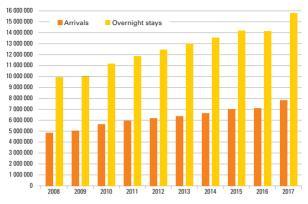
Total number of general schools Pupils	107	339 814
Number of female pupils		160
Number of foreigner pupils		008
Primary schools	20	155
Number of pupils	15	143
Lower secondary schools	40	63
Number of pupils	1/	235
Primary and lower secondary education schools	14	200
for pupils with special needs		30
Number of pupils	Б	920
Upper secondary schools, incl. USS offering special educational suppo		320
City-run	L	20
Number of pupils	16	819
Grammar schools	10	55
City-run		14
Number of pupils	38	731
Other general schools	00	13
Number of pupils	6	966
	0	
Total number of vocational schools		206
Number of pupils	63	940
City-run		77
Number of pupils	48	313
Incl. vocational schools		37
Number of pupils	40	386
Specialised vocational schools	_	85
Number of pupils	7	482
Specialised technical schools	-	_34
Number of pupils	2	534
Upper technical and vocational schools	_	22
Number of pupils	7	978
Universities		17
Number of students		954
Female students percentage		47.4
Foreign students percentage		18,0
Ludwig-Maximilians-Universität	50	995
Female students percentage		60.2
Foreign students percentage		16.2
Technical University		587
Female students percentage		34.3
Foreign students percentage		23.6
State university of applied sciences		841
Female students percentage		38.7
Foreign students percentage		13.0

Culture (in 2017 resp. per end of year)	
Theatres Visitors to selected theatres	47
Nationaltheater	470 884
Residenztheater	190 554
Prinzregententheater (Großes Haus)	246 189
Münchner Kammerspiele	138 356
Münchner Volkstheater	105 535
Schauburg – Theater der Jugend	34 773
Deutsches Theater	333 389
Public Orchestras Visitors to selected concerts	7
Munich Philharmonic Orchestra	157 617
Public radio concerts	119 554
Bavarian State Orchestra	41 556
Munich Symphony Orchestra	64 980
Cinemas	82
Visitors	3 929 375
Museums Visitors to selected museums	46
Alte Pinakothek	210 132
Neue Pinakothek	239 333
Pinakothek der Moderne	328 311
Museum Brandhorst	147 890
Bayerisches Nationalmuseum	71 776
Münchner Stadtmuseum	136 126
Städtische Galerie im Lenbachhaus	243 518
Deutsches Museum (Museumsinsel)	940 609
Museum Mensch und Natur	179 220
Public libraries Media available at selected libraries	107
Bayerische Staatsbibliothek (state library)	15 134 571
Universitätsbibliothek der LMU (University)	5 023 415
Münchner Stadtbibliothek (municipal library)	2 700 150
Bibliothek des Deutschen Museums	1 003 504

# Recreation and sports (in 2017 resp. per end of year)

Olympic Park Munich, incl. leased companies Area in sq. m Area of "tent" roof in sq. m	850 000 75 000
Visitors to individual events (818 event-days) Visitors to permanent facilities	2 537 131 1 432 684

Capacity of the Allianz Arena (football stadium – places)	75 000
Number of games til May 12 <sup>th</sup> , 2018 (end of season)	29
Visitors to games til May 12 <sup>th</sup> , 2018 (end of season)	2 022 000
Number of guided tours of the stadium	ca. 15 000
Visitors to guided tours of the stadium	381 100
Sports clubs	708
Active members	574 327
Female members	250 720
Sports facilities / sports grounds District public sports grounds Municipal sports facilities (open-air facilities) Club sports facilities Sports and multipurpose halls (gyms, including school sport Stadiums Ice rinks- and funsports centres Golf courses Racetracks Indoor swimming pools Outdoor swimming pools School swimming pools	23 14 179 s halls) 390 2 2 3 2 9 8 33
Hellabrunn Zoo (ca. 18 935 animals in 733 species, area 0,40 km²	)
Visitors	2 498 377
Botanical Gardens (ca. 19 600 plant species, area 0,21 km²) Visitors	359 831
Tourism (in 2017 resp. per end of year)	
Hotels, guest houses and pensions	433
Number of beds available	74 552
Total number of guests	7 763 333
From Germany	4 224 249
From abroad	3 539 084
From the US	441 084
Great Britain and Northern Ireland	263 885
Italy	258 885
Austria	243 888
Switzerland	241 882
Overnights stays	15 663 728
Guests from abroad	7 701 812
Average stay in nights	2.0



### Arrivals and overnight stays

## Economy (in 2017 resp. per end of year)

Industrial production companies Building industry (with <b>20</b> + employees) Number of employees Processing/manufacturing industry (with <b>50</b> + employees Number of employees	153 8 513 s) 122 94 565
Crafts and trade enterprises Number of employees (incl. owners)	21 178 75 300
Total turnover by companies in Munich 2016 in billion euros (excl. VAT) according to VAT statistics Manufacturing industry (56.7 %) Trade, maintenance, car repair (19.8 %) Hotel and restaurant industry, transport (2.4 %) Other services (21.1 %)	333.0 189.0 65.8 7.9 70.3
Munich exhibition and trade fair site Trade fairs organised by Messe München GmbH Trade fairs organised by others Exhibitors Visitors in millions	15 180 35 187 1.9

Oktoberfest (without "Oide Wies'n)	
Visitors in millions	6.2
Catering establishments	94
incl. festival tents	14
Sellers and show-people	446
Beer consumption in hectolitres	77 836
Consumption of roasted chickens	466 747
Oxen	146

## Labour market (in 2017)

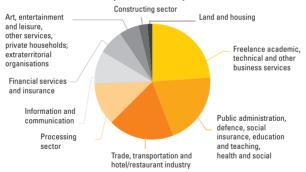
 Employed persons with compulsory social security with
 Munich job location (June 30<sup>th</sup>, 2017)
 850 395

 Women (47.9 %)
 407 004

 Men (52.1 %)
 473 391

 Foreigners (21.5 %)
 182 805

# Employees in Munich subject to social insurance contributions at the place of work by sectors



Total no. persons in employment with compulsory social security as of June 30th, 2017: 850 395

Unemployed persons total (December 2017) Women Men in full-time jobs in part-time	32 755 15 538 17 216 24 435 6 958
Foreigners	14 727
Unemployment rate in Munich (December 2017)	3.8 %

## **Building, construction and housing**

(in 2017 resp. per end of year)

2 007
13 475
2 055
8 272

#### Existing flats according to the age of the buildings 1980, 1990, 2000 and 2017



Flats

141 660 794 628

Transport (in 2017 resp. per end of year)	
S-Bahn (inter-urban railway operating since May 28 <sup>th</sup> , 1972) Number of lines Network in km	8 434
U-Bahn (underground operating since Oct. 19 <sup>th</sup> , 1971) Number of lines Network in km	8 95
Trams Number of lines Network in km	13 85

Buses Number of lines Network in km	75 505 km
Registered vehicles (in use on the road)	821 005
Cars	706 069
Motorcycles	62 420
Lorries	36 514
Vehicles per 1 000 inhabitants	538
Registration of new vehicles	210 024
Cars	191 190
Private cars	21 037
Company vehicles	170 153
Issued driving licenses	20 283
Issued driving licenses only for cars	13 749
Traffic accidents	45 454
Deaths	22
Injuries	6 036
Overall road length for motorised vehicles	2 382 km
of cycle paths maintained by the city	943 km
Munich airports Starts and landings Passengers	404 505 44 577 241

#### Published by Statistisches Amt der Landeshauptstadt München, Schwanthalerstr. 68, 80336 München, Telephone (089) 233 82 700, Telefax (089) 233 82 757 Internet: http://www.muenchen.de/statamt E-mail: stat.amt@muenchen.de Responsible: Uta Thien-Seitz Editorial team: Juliane Riedl, Andreas Rappert

#### Available from:

Statistical Office Munich (see above) City information centre in the City Hall

Produced by: Aumüller Druck GmbH & Co. KG Weidener Straße 2, 93057 Regensburg



