

# Munich Facts and Figures 2019



München zählt

# History

1158 1214	Munich was founded by Henry the Lion (June 14 <sup>th</sup> )
1214	First mention of Munich as a city (civitas) in an official deed Munich becomes the royal seat of the House of Wittelsbach
1494	The Church of Our Lady, Munich's most famous landmark, is consecrated
1589	The opening of Munich's Hofbräuhaus
1789	The English Garden is opened to the public
1806	Munich becomes the capital city of the Kingdom of Bavaria
1810	The first Oktoberfest (October 17th) held on the occasion of the marriage of Crown Prince Ludwig to Therese, Princess of Saxony
1818	Bayarian Constitution comes into force
1825 –	King Ludwig I – Munich becomes an internationally
1848	renowned city of culture
1839	The first railway travels between Munich and Augsburg (Sep. 1st)
1848 –	King Max II – Creation of the "Maximilian style" in
1864	architecture
1864 – 1886	King Ludwig II – Zenith of music and art handcraft
1901	Population of Munich reaches 500,000
1918	Kurt Eisner proclaims the "Bavarian Democratic and Socialist Republic" (Nov.7 <sup>th</sup> )
1923	The Hitler Putsch fails (Nov. 11 <sup>th</sup> )
1933	National Socialists seize power (March 9 <sup>th</sup> ).
1939	Attempt to assassinate Hitler in Bürgerbräu fails
1945	The Americans march into Munich, marking the end of World War II for the city (April 30 <sup>th</sup> )
1957	The population of Munich reaches one million (Dec. 15th)
1972	XX <sup>th</sup> Summer Olympic Games in Munich
	(August 26 <sup>th</sup> – Sept. 11 <sup>th</sup> )
1974	World Football Championship
1983	International Horticultural Show is opened (April 28th).
1992	The new Munich Airport is opened (May 17th)
1998	The new Exhibition and Trade Fair Centre is opened in Riem (Feb. 12th)
2002	Pinakothek der Moderne is opened (Sept. 19 <sup>th</sup> ).
2005	The Allianz Arena is opened (May 30th)
2006	Opening game of the FIFA World Cup TM (June 9th)
2006	The Synagogue and Jewish Community Centre on Jakobsplatz are completed
2008	Summer celebrations to mark the city's 850th anniversary
2010	200th anniversary of the Octoberfest with the "Historische Wiesn"
2015	The Munich Documentation Centre for the history of National Socialism is opened (May 1 <sup>st</sup> )
2015	The population of Munich reaches 1.5 million (May 8th)
2017	Groundbreaking ceremony for the 2 <sup>nd</sup> main line of the inter-urban railway (April 5 <sup>th</sup> )
2019	The 100 <sup>th</sup> electric vehicle is on the road for the city administration

### **Urban** area

Geographical position of city centre (northern cathedral tower):		
N 48° 8′ 23″	latitude, E 11° 34′ 28″ longitude	
Munich local time	-13 min. 42 sec. compared to	
	Central European time	
Average altitude	519 m above sea level	
Length of city boundary	118.7 km	
Greatest length of urban area (N-S		
Greatest width of urban area (E-W	direction) 26.9 km	
Total urban area (January 1st, 2018	310.7 km <sup>2</sup>	
including		
Buildings and open spaces (4	4 %) 138.3 km <sup>2</sup>	
Recreational areas (16 %)	48.6 km <sup>2</sup>	

52.5 km<sup>2</sup>

46 0 km<sup>2</sup>

13.6 km<sup>2</sup>

15

Roads and transport areas (17 %)

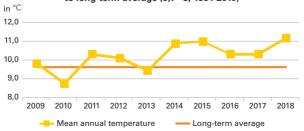
Agricultural areas (15 %)

Sub-zero days (maximum below 0 °C)

Wooded areas (4 %)

Weather (in 2017)	
Average air temperature in °C	11.3
Hours of sunshine	2 169
Precipitation in mm	947
Number of days with precipitation	159
Summer days (maximum 25 °C or higher)	87
Hot days (maximum 30 °C or higher) Subfreezing days (minimum below 0 °C)	16 65

# Average annual temperature compared to long-term average (9,7 °C; 1981-2010)



### Munich's twin cities

Verona since 1960 Bordeaux since 1964

Edinburgh since 1954 Sapporo since 1972 Harare since 1996 Cincinnati since 1989

Kiew since 1989

## City representatives

Lord Mayor: Dieter Reiter, SPD Deputy Mayor: Josef Schmid, CSU Deputy Mayor: Christine Strobl, SPD

City Council (2014 - 2020; May 31th, 2019)

CSU 24 seats ÖDP 2 seats SPD 24 seats BIA. Freie each Die Grünen – Rosa Liste 14 seats Wähler. party one fraktionslos seat Bayernpartei 6 seats FDP - HUT

5 seats Die Linke 2 seats

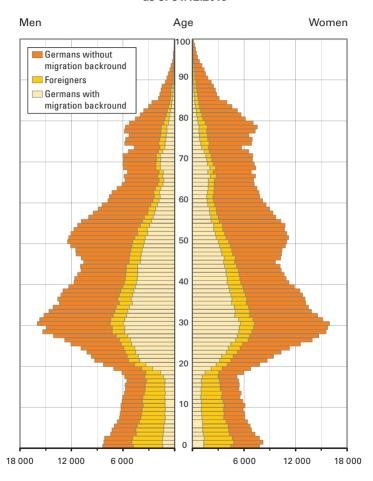
## Population (in 2018 resp. per end of year)

Inhabitants (registered with main residence in Munich) Women (50.6 $\%)$	1 542 211 780 548
Men (49.4 %)	761 663
Germans (71.9 %)	1 108 919
Foreigners (28.1 %)	433 292
comprising persons from	
Europe (21.2 %)	326 513
from EU countries (14.1 %)	217 716
from the rest of Europe (7.1 %)	108 797
of which from Turkey	37 876
Africa (1.3 %)	20 135
America (1.0 %)	16 188
Asia (4.4 %)	68 458
Australia, New Zealand, Oceania (0.1 %)	1 097

#### Δ

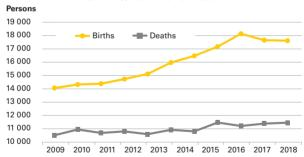
Age distribution	
Under 6 years of age (5.9 %)	91 301
From 6 to under 14 years of age (6.3 %)	97 702
From 14 to under 18 years of age (2.9 %)	44 351
From 18 to under 28 years of age (13.1 %)	202 137
From 28 to under 45 years of age (29.1 %)	449 205
From 45 to under 55 years of age (14.4 %)	222 687
From 55 to under 65 years of age (10.9 %)	168 563
65 and above (17.3 %)	266 265

# Age structure of Munich population as of 31.12.2018



Private households combined Families with children German families German/foreign families Foreign families Single-parent families	825 847 144 084 77 225 46 925 19 934 26 459
Births Deaths Number of births in excess of deaths	17 587 11 444 + 6 143
Marriages	9 872
Persons moving to Munich Foreigners Persons moving away from Munich Foreigners Migration balance (+ / -) Foreigners	113 885 68 585 105 349 53 490 + 8 536 + 15 095
Most popular name for girls (2017) Most popular name for boys (2017)	Anna Maximilian

#### Births and deaths in Munich 2009 - 2018



## Health services (per end of 2018)

Hospitals (per end of 2017)	51
Hospital beds (annual average)	11 200
Medical hospital staff	6 091
Non-medical hospital staff	25 420

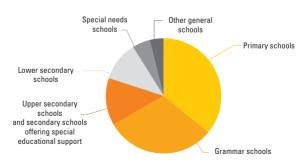
Doctors with independent surgeries	
(not incl. private surgeries)	3 944
Number of residents per doctor	391
Dentists with independent surgeries	
(not incl. private surgeries)	1 766
Number of residents per dentist	873
Pharmacies (as per end of 2016)	364
Number of residents per pharmacy	4 237

## Social services

000101 001 11000	
Children's day-care facilities (March 1st, 2018) including municipal institutions free non-profit, incl. child-parent initiatives	1 456 519 723
Children catered for	76 998
incl. age 0 – 3	16 164
3 – 8 (not incl. school children)	43 279
5 – 14 (school children)	17 555
incl. those in municipal institutions	33 118
in free non-profit institutions	33 482
Staff	16 876
incl. municipal	6 065 7 855
free non-profit	7 000

## Education (School year 2017/18 and Winter Semester 2017/18)

# Distribution of pupils attending general schools 2017/2018



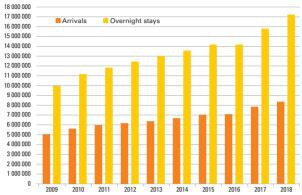
Total numer of pupils: 126 749

Total number of general schools Pupils Number of female pupils Number of foreigner pupils Primary schools Number of pupils Lower secondary schools Number of pupils Primary and lower secondary education schools	339 126 749 62 710 23 248 156 45 596 57 14 137
for pupils with special needs Number of pupils Upper secondary schools, incl. USS offering special educational sup City-run Number of pupils Grammar schools City-run Number of pupils Other general schools Number of pupils	30 6 074 38 20 16 958 55 14 39 080 12 4 904
Total number of vocational schools  Number of pupils  City-run  Number of pupils Incl. vocational schools  Number of pupils Specialised vocational schools  Number of pupils Specialised technical schools  Number of pupils Upper technical and vocational schools  Number of pupils	211 64 563 79 48 617 37 41 035 89 7 471 35 2 463 22 7 901
Universities  Number of students  Female students percentage Foreign students percentage  Ludwig-Maximilians-Universität  Female students percentage Foreign students percentage Technical University Female students percentage Foreign students percentage State university of applied sciences Female students percentage State university of applied sciences Female students percentage Foreign students percentage	19 127 497 47.9 18.9 50 527 60.1 16.8 40 196 34.6 26.3 17 830 39.7 13.3

Culture (in 2018 resp. per end of year)	
Theatres Visitors to selected theatres Nationaltheater Residenztheater Theater am Gärtnerplatz Prinzregententheater (Großes Haus) Münchner Kammerspiele Münchner Volkstheater Schauburg – Theater für junges Publikum Deutsches Theater	47 472 986 186 389 155 044 218 346 132 452 105 716 32 663 332 613
Public Orchestras Visitors to selected concerts Munich Philharmonic Orchestra Public radio concerts Bavarian State Orchestra Munich Symphony Orchestra	7 190 417 110 001 43 166 65 624
Cinemas Visitors	84 3 458 347
Museums Visitors to selected museums Alte Pinakothek Neue Pinakothek Pinakothek der Moderne Museum Brandhorst Bayerisches Nationalmuseum Münchner Stadtmuseum Städtische Galerie im Lenbachhaus Deutsches Museum (Museumsinsel) Museum Mensch und Natur	46 330 949 246 150 373 194 134 915 84 614 121 917 295 711 977 050 152 582
Public libraries Media available at selected libraries Bayerische Staatsbibliothek (state library) Universitätsbibliothek der LMU (University) Münchner Stadtbibliothek (municipal library) Bibliothek des Deutschen Museums	107 33 431 608 5 142 082 2 589 358 1 011 040
Recreation and sports (in 2018 resp. per	end of year)
Olympic Park Munich, incl. leased companies Area in sq. m Area of "tent" roof in sq. m	850 000 75 000
Visitors to individual events (714 event-days) Visitors to permanent facilities	2 680 857 1 450 651

Capacity of the Allianz Arena (football stadium – places Number of games til May 18 <sup>th</sup> , 2019 (end of season) Visitors to games til May 18 <sup>th</sup> , 2019 (end of season) Number of guided tours of the stadium Visitors to guided tours of the stadium	75 000 25 1 847 485 ca. 15 400 385 800
Sports clubs Active members Female members	711 578 206 252 482
Sports facilities / sports grounds District public sports grounds Municipal sports facilities (open-air facilities) Club sports facilities Sports and multipurpose halls (gyms, including school spor Stadiums Ice rinks- and funsports centres Golf courses Racetracks Indoor swimming pools Outdoor swimming pools School swimming pools	36 23 13 173 385 2 2 2 3 2 9 8 33
Hellabrunn Zoo (ca. 18 431 animals in 740 species, area 0,40 km² Visitors	<sup>2)</sup> 2 680 201
Botanical Gardens (ca. 19 600 plant species, area 0,21 km²) Visitors	331 228
<b>Tourism</b> (in 2018 resp. per end of year)	
Hotels, guest houses and pensions Number of beds available	448 79 746
Total number of guests From Germany From abroad From the US Great Britain and Northern Ireland Italy Austria Switzerland	8 265 994 4 507 912 3 758 082 496 150 277 980 276 747 256 708 242 552
Overnights stays Guests from abroad Average stay in nights	17 124 486 8 369 333 2.1

### Arrivals and overnight stays



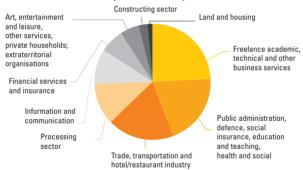
2009 2010 2011 2012 2013 2014 2015 2016 20	17 2018
<b>Economy</b> (in 2018 resp. per end of year)	
Industrial production companies Building industry (with <b>20</b> + employees) Number of employees Processing/manufacturing industry (with <b>50</b> + employee Number of employees	156 9 344 es) 125 96 897
Crafts and trade enterprises Number of employees (incl. owners)	20 757 76 700
Total turnover by companies in Munich 2017 in billion euro (excl. VAT) according to VAT statistics Manufacturing industry (54.2 %) Trade, maintenance, car repair (22.2 %) Hotel and restaurant industry, transport (2.6 %) Other services (21.0 %)	s 349.2 189.3 77.5 8.9 73.5
Munich exhibition and trade fair site Trade fairs organised by Messe München GmbH Trade fairs organised by others Exhibitors Visitors in millions	14 160 37 698 1.9

Oktoberfest (without "Oide Wies'n)	
Visitors in millions	6.3
Catering establishments	97
incl. festival tents	14
Sellers and show-people	428
Beer consumption in hectolitres	78 705
Consumption of roasted chickens	436 492
Oxen	130

### Labour market (in 2018)

Employed persons with compulsory social security with	
Munich job location (June 30th, 2018)	874 099
Women (47.7 %)	416 768
Men (52.3 %)	457 331
Foreigners (22.4 %)	195 674

# Employees in Munich subject to social insurance contributions at the place of work by sectors



#### Total no. persons in employment with compulsory social security as of June 30th, 2018: 874 099

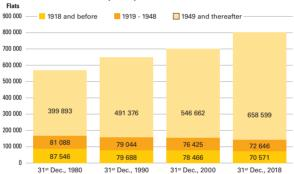
Unemployed persons total (December 2018)	29 886
Women	14 038
Men	15 848
under 25 years of age	7 377
54 years of age and above	6 142
Foreigners	13 085
Unemployment rate in Munich (December 2017)	3.4 %

# **Building, construction and housing**

(in 2018 resp. per end of year)

Building permits	
Buildings	2 196
Flats	12 581
Buildings completed	
Buildings	1 643
Flats	8 094

# Existing flats according to the age of the buildings 1980, 1990, 2000 and 2018



Residential buildings 142 568 Flats 801 816

# Transport (in 2018 resp. per end of year)

S-Bahn (interurban railway operating since May 28 <sup>th</sup> , 1972) Number of lines Network in km	8 434
U-Bahn (underground operating since Oct. 19 <sup>th</sup> , 1971) Number of lines Network in km	8 95
Trams Number of lines Network in km	13 82

Buses Number of lines Network in km	78 511 km
Registered vehicles (in use on the road) Cars Motorcycles Lorries Vehicles per 1 000 inhabitants Registration of new vehicles Cars Private cars Company vehicles Issued driving licenses Issued driving licenses only for cars	832 524 714 658 63 119 38 307 540 214 495 195 756 20 589 175 167 19 700 13 926
Traffic accidents Deaths Injuries	46 408 17 6 510
Overall road length for motorised vehicles of cycle paths maintained by the city	2 382 km 943 km
Munich airports	

Published by

#### Statistisches Amt der Landeshauptstadt München,

Schwanthalerstr. 68, 80336 München,

Telephone (089) 233 82 700, Telefax (089) 233 82 757

Internet: http://www.muenchen.de/statamt

E-mail: stat.amt@muenchen.de

E-mail: stat.amt@muenchen.de

Responsible: Uta Thien-Seitz

Starts and landings

Passengers

Editorial team: Juliane Riedl, Andreas Rappert

#### Available from:

Statistical Office Munich (see above) City information centre in the City Hall

Produced by:

Aumüller Druck GmbH & Co. KG Weidener Straße 2, 93057 Regensburg



413 469

46 253 623

